


AM1157 – Amplifier 6 to 26.5 GHz Driver Amplifier



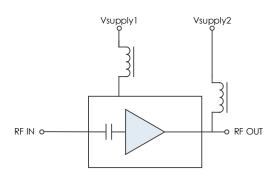
NOTE: Image is of a similar part.

AM1157 is a wideband, cascadable amplifier servicing the 6 to 26.5 GHz frequency range. The device exhibits high gain and high P1dB over a wide frequency range which makes the AM1157 a useful component for many broadband applications. Packaged in a 3mm QFN with internal 50Ω matching, the AM1157 represents a compact total PCB footprint.

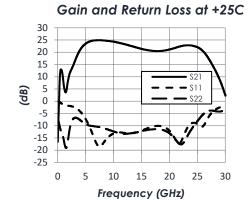
FEATURES

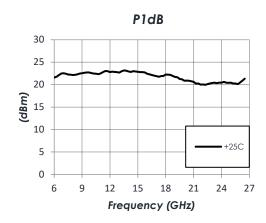
- 22 dB Gain
- +22 dBm P1dB
- +30 dBm 0IP3
- 3.0 dB NF
- +5.0V and +4.0V Supplies
- 0.75 W Power Consumption
- 3mm QFN Package
- -40C to +85C Operation
- Unconditionally Stable

FUNCTIONAL DIAGRAM

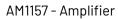


CHARACTERISTIC PERFORMANCE





TECHNICAL DATA SHEET





CONTENTS

JRES
TIONAL DIAGRAM
ACTERISTIC PERFORMANC
SION HISTORY
FICATIONS4
AL PERFORMANCE6
AL APPLICATION A - SEPARATE SUPPLIES
AL APPLICATION B - SHARED +5V SUPPLY
JATION PC BOARD
TED PARTS
ONENT COMPLIANCE INFORMATION1

REVISION HISTORY

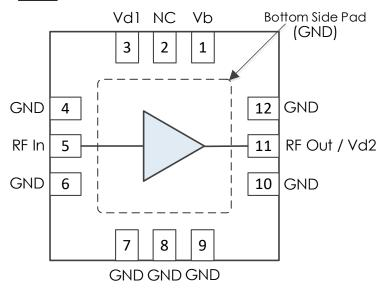
Date	Revision	Notes
December 25, 2022	1	Initial Release
September 14, 2023	2	Fixed inconsistencies for VD1 and VD2 voltages.
February 13, 2025	3	Changed to Mercury branding. No content changes.

Rev. 3.0



PIN LAYOUT AND DEFINITIONS

Note: All Un-Labeled Pins are NC or Ground



Pin	Name	Function
1	Vb	Bias Pin – External 2k ohm resistor to ground
2	NC	Not Connected
3	Vd1	DC Supply Voltage 1
4	GND	Ground - Common
5	RF In	RF Input – 50 Ohms – AC Coupled
6-10	GND	Ground - Common
11	RF Out / Vd2	RF Output – 50 Ohms – DC Coupled. VD2 – DC Supply Voltage 2. External Bias Tee Required
12	GND	Ground - Common
*****		Oround Common

^{*} NC pins may be grounded or left floating.



SPECIFICATIONS

Absolute Maximum Ratings

	Minimum	Maximum
Supply Voltage 1(VD1)	-0.3 V	+5.8 V
Supply Voltage 1(VD2)	-0.3 V	+5.2 V
RF Input Power		+20 dBm
Operating Junction Temperature	-40C	+200 C
Storage Temperature Range	-55C	+150 C

Note: Any device operation beyond the Absolute Maximum Ratings may result in permanent damage to the device. The values listed in this table are extremes and do not imply functional operation of the device at these or any other conditions beyond what is listed under Recommended Operating Conditions. Devices subjected to conditions outside of what is recommended for extended periods may affect device reliability.

Handling Information

	Minimum	Maximum
Moisture Sensitivity Level	MSL 3	



Mercury products are electrostatic sensitive. Follow safe handling practices to avoid damage.

Recommended Operating Conditions

	Minimum	Typical	Maximum
Supply Voltage	+4.0 V	+5.0 V	
Operating Case Temperature	-40 C		+85 C

Thermal Information

Junction to Case Thermal Resistance (θ _{JC})	104 C/W
Nominal Junction Temperature at +85C Ambient	+163 C
Channel Temperature to Maintain 1 Million Hour MTTF	+175 C



DC Electrical Characteristics

(T = 25 °C unless otherwise specified)

Param	Testing Conditions	Min	Typical	Max
DC Supply Voltage 1, VD1		+4.8 V	5.0 V	+5.2 V
DC Supply Current 1, VD1	VD1 = +5.0V		96 mA	
DC Supply Voltage 2, VD2		+3.8 V	+4.0V	+4.3 V
DC Supply Current 1, VD2	VD2 = +4.0V		65 mA	
Power Dissipated	VD1 = +5.0V, VD2 = +4.0V		0.75 W	

RF Performance

(T = 25 °C unless otherwise specified)

Param	Testing Conditions	Min	Typical	Max
Frequency Range		6 MHz		26.5 GHz
Gain ²	f = 6 GHz		24 dB	
	f = 15 GHz		21 dB	
	f = 26.5 GHz		20 dB	
Return Loss	f = 6 GHz		10 dB	
	f = 15 GHz		10 dB	
	f = 26.5 GHz		7 dB	
Output IP3	f = 15 GHz		32 dBm	
Output P1dB	f = 15 GHz		22 dBm	
Noise Figure	f = 15 GHz		2.8 dB	

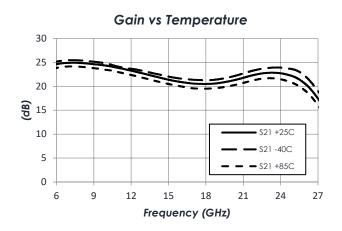
*Notes:

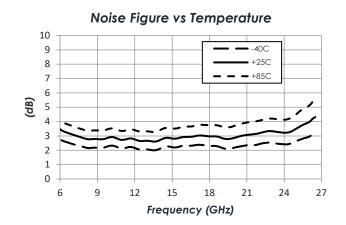
- OIP3 measured with two -15 dBm input tones at 10MHz tone spacing.
- 2. Performance is for typical application A.

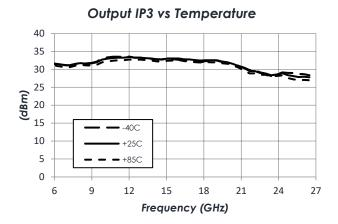


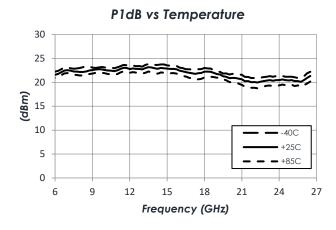
TYPICAL PERFORMANCE

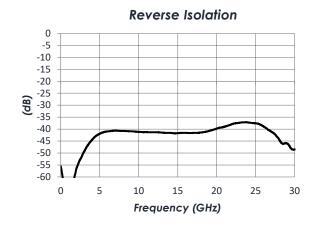
(VD1+5.0V, VD2 = +4.0V, T = 25° C unless otherwise specified)

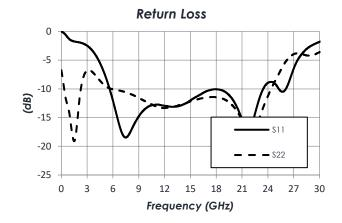








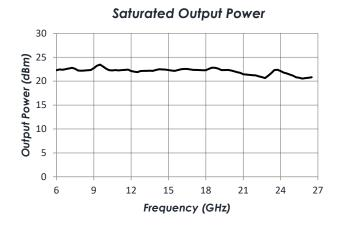


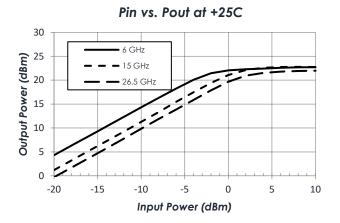




TYPICAL PERFORMANCE (CONTINUED)

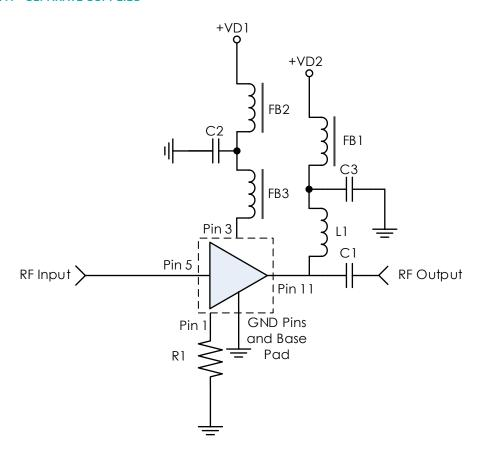
(VD1+5.0V, VD2 = +4.0V, T = 25° C unless otherwise specified)







TYPICAL APPLICATION A - SEPARATE SUPPLIES



Recommended Component List (or Equivalent)

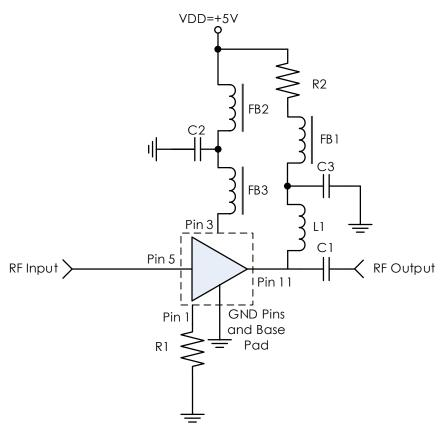
Part	Value	Part Number	Manufacturer
C1	0.1 µF	0201BB104KW160	Passives Plus
C2, C3	0.1 µF	GRM155R71C104KA88	Murata
FB1-FB3	-	MMZ1005A222E	TDK
L1	0.25 uH	CC25T47K240G5-C	Piconics
R1	2000 Ω	-	-

Notes:

- 1. NC pins may be grounded or left open.
- 2. RF Input (pin 5) is internally DC blocked.
- 3. Leaving pin 1 not connected will cause the amplifier to use more current.
- 4. L1 may be a ferrite bead or inductor; a conical inductor will offer best P1dB.



TYPICAL APPLICATION B - SHARED +5V SUPPLY



Recommended Component List (or Equivalent)


Part	Value	Part Number	Manufacturer
C1	0.1 µF	0201BB104KW160	Passives Plus
C2, C3	0.1 µF	GRM155R71C104KA88	Murata
FB1-FB3	-	MMZ1005A222E	TDK
L1	0.25 uH	CC25T47K240G5-C	Piconics
R1	2000 Ω	-	-
R2	15 Ω		

Notes:

- 1. Maximum output power will be lower than the separate supply configuration A.
- 2. NC pins may be grounded or left open.
- 3. RF Input (pin 5) is internally DC blocked.
- 4. Leaving pin 1 not connected will cause the amplifier to use more current.
- 5. L1 may be a ferrite bead or inductor; a conical inductor will offer best P1dB.



EVALUATION PC BOARD



Note: Not all components shown may be installed.

RELATED PARTS

Part Number		Description
AM1053	5 GHz to 20 GHz	Gain Block
AM1134	6 GHz to 26.5 GHz	Low Noise Amplifier
AM1095	6 GHz to 22.25 GHz	Driver Amplifier



COMPONENT COMPLIANCE INFORMATION

RoHS: Mercury Systems, Inc. hereby certifies that all products comply with the EC Directive 2011/65/EC on the Restriction of Hazardous Substances, commonly known as EU-RoHS 6 and 10. All products supplied by Mercury shall be compliant with the European Directive 2011/65/EC based on the following substance list.

Substance List	Allowable Maximum Concentration
Lead (Pb)	<1000 PPM (0.1% by weight)
Mercury (Hg)	<1000 PPM (0.1% by weight)
Cadmium (Cd)	<75 PPM (0.0075% by weight)
Hexavalent Chromium (CrVI)	<1000 PPM (0.1% by weight)
Polybrominated Biphenyls (PBB)	<1000 PPM (0.1% by weight)
Polybrominated Diphenyl ethers (PBDE)	<1000 PPM (0.1% by weight)
Decabromodiphenyl Deca BDE	<1000 PPM (0.1% by weight)
Bis (2-ethylheyl) Phthalate (DEHP)	<1000 PPM (0.1% by weight)
Butyl Benzyl Phthalate (BBP)	<1000 PPM (0.1% by weight)
Dibutyl Phthalate (DBP)	<1000 PPM (0.1% by weight)
Diisobutyl Phthalate (DIBP)	<1000 PPM (0.1% by weight)

REACH: Mercury Systems, Inc. neither uses nor intentionally adds any of the substances considered to be a Substance of Very High Concern (SVHC) as defined by the EU Regulation (EC) No. 1907-2006 on Registration, Evaluation, Authorization, and Restriction of Chemicals (REACH).

Conflict Materials: Mercury does not knowingly use materials that are sourced from the Democratic Republic of Congo (DRC) or any other known conflict regions. Mercury's supply chain is comprised of sources that are both environmentally and socially responsible. We periodically review this requirement with our vendors to ensure continued compliance.

Mercury takes its responsibility as a global partner seriously and will use due diligence within our supply chain to ensure all standards are met to the best of our knowledge.

mercury

Corporate Headquarters

50 Minuteman Road Andover, MA 01810 USA

- +1 978.967.1401 tel
- +1866.627.6951 tel
- +1978.256.3599 fax

International Headquarters Mercury International

Avenue Eugène-Lance, 38 PO Box 584 CH-1212 Grand-Lancy 1 Geneva, Switzerland

+41 22 884 5100 tel

Learn more

Visit: mrcy.com

For pricing details, contact: MMICsales@mrcy.com For technical details, contact: MMICsupport@mrcy.com









The Mercury Systems logo is a registered trademark of Mercury Systems, Inc. Other marks used herein may be trademarks or registered trademarks of their respective holders. Mercury products identified in this document conform with the specifications and standards described herein. Conformance to any such standards is based solely on Mercury's internal processes and methods. The information contained in this document is subject to change at any time without notice.



© 2025 Mercury Systems, Inc. 2-0-2025-02-25-DS-AM1157